


## Homeroom Guidance

Quarter 1 - Module 2:

**Connecting with Others** 





PACCE OF THE PRINTER BELLING TO THE CONTROL OF THE

#### Homeroom Guidance - Grade 5

Quarter 1 – Module 2: Connecting with Others First Edition, 2020

The Intellectual Property Code of the Philippines states that "No copyright shall subsist in any work of the Government of the Philippines. However, prior approval of the government agency or office wherein the work is created shall be necessary for exploitation of such work for profit. Such agency or office may, among other things, impose as a condition the payment of royalties."

Borrowed materials (e.g., texts, illustrations, musical notations, photos, and other copyrightable, patentable contents) included in this learning resource are owned by their respective copyright and intellectual property right holders. Where applicable, DepEd has sought permission from these owners specifically for the development and printing of this learning resource. As such, using these materials in any form other than agreed framework requires another permission and/or licensing.

No part of this material, including its original and borrowed contents, may be reproduced in any form without written permission from the Department of Education.

#### **Recommended Entry for Citation Purposes:**

Department of Education. *Homeroom Guidance Grade 5 Self-learning Module 2: Connecting with Others.* Manila: Department of Education Central Office, 2020.

Published by the Department of Education

Secretary: Leonor Magtolis Briones

Undersecretary: Diosdado M. San Antonio Assistant Secretary: Alma Ruby C. Torio

#### **Development Team of the Module**

Writers: Doddie Marie L. Duclan and Carlo M. Puno

Grade Level Coordinator: Carlo M. Puno

Editors: Mark Anthony V. Bercando, Jona Kristen Valdez, Melynda Andres

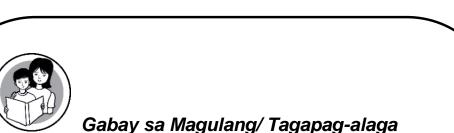
Illustrator: Jerichko Bauer L. Laroco
Layout Artist: Cathyrine B. Homecillo

## Management Team:

- Bureau of Curriculum Development: Jocelyn DR. Andaya, Director IV, Ma. Isabel Victorino, CSDD Chief, Mark Anthony Bercando, Supervising EPS, Jona Kristen Valdez, Senior EPS, Melvnda Andres, Senior EPS

- Bureau of Learning Resources

# Homeroom Guidance Grade 5 Quarter 1 - Module 2: Connecting with Others



Malaki ang gampanin ng mga magulang upang mapagtagumpayan ang mga gawaing nakalatag dito. Kakailanganin ng mag-aaral ang inyong patnubay at gabay sa mga gawaing nakapaloob dito. Kung kaya, hinihingi ng DepEd ang inyong suporta upang mapagtagumpayan ng mag-aaral ang mga hamon sa buhay, maisakatuparan ang mga inaasahang gawain at higit sa lahat, matutuhan ang mga kasanayan sa buhay na kailangan nilang taglayin sa yugtong ito.

(1<sup>st</sup> Tatalakayin ikalawang modyul Quarter) "Connecting Others" pinamagatang with ang tungkol pagkakaparehas at pagkakaiba ng mga tao. Tulungan ang magaaral na salaminin ang kahalagahan ng pagiging bahagi ng pamilya. paaralan at ng komunidad at gayundin ang paraan ng pagpapakita pagpapahalaga sa pagkakaiba tungo sa maayos pakikisalamuha sa kapuwa.

Ihinanda ang modyul na ito upang magkaroon ang mag-aaral ng kaalaman sa iba't ibang aspeto na makapagpapaunlad sa kanilang mga sarili na magagamit sa kanilang pang-araw-araw na pamumuhay. Hinihingi ang inyong tulong sa paggabay sa pagunawa at pagsagot ng mga ilang katanungan sa mga aralin sa modyul. Kung may mga katanungan hinggil sa bawat aralin, huwag mag-atubili na manghingi ng tulong sa kaniyang gurong-tagapayo.



## **Introductory Message**

For the learner:

This module is designed for learners like you to help you in your academic-related needs. It will help you address concerns affecting your individuality (self), your relationship with others, and your interaction in the community. This module also guides you in discovering your interests, talents and skills that will help you explore future career options and opportunities.

The module has six interactive activities for you to follow, namely:

**Let's Try This –** which will help you get ready to learn;

Let's Explore This - which will guide you towards what you need to learn;

**Keep in Mind –** which will give you the lessons that you need to learn and understand:

**You Can Do It –** which will help you apply the lessons learned in daily activities; **What I Have learned –** which will test and evaluate your learning;

Share Your Thoughts and Feelings – which will help you express your thoughts,

Make sure to read, think, follow, and enjoy every task that you are asked to do.

Have fun! Stay safe and healthy!

opinions and feelings.

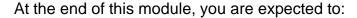


## Module

## **CONNECTING WITH OTHERS**



## **Learning Objectives**



- 1. enumerate the rights, similarities and differences of individuals;
- 2. identify the importance of having others in the family, school and community;
- 3. demonstrate respect for individual differences to maintain harmonious relationship; and
- 4. share positive experiences as a result of respecting individual differences.



## Suggested Total Time Allotted: 180 minutes (Week 3-5 of 1st Quarter)

#### **Materials Needed:**

- Ball pen/ Pencil
- Clean sheets of paper



## Introduction

Suggested Time Allotment: 5 minutes (Week 3)

After knowing yourself, it is now time to get to know the people around you. Explore how you can relate with one another. Try to appreciate your connections with them and how these connections can help you build positive relationships. Self-discovery would be fun, exciting and full of surprises as you connect yourself to others. They give us a different view on how we take things and hopefully be mindful with the people around us.



## Let's Try This

## Suggested Time Allotment: 25 minutes (Week 3)

Read the poem below and try to understand the meaning and its message.

#### We All Need Love

By Diane Penuel L. Duclan

We, children, are all the same, boy or girl; rich or poor; big or small.

We're smart in our own way.

Big dreams we have, I say.

Some are born to happy parents;

We have different colors but the same rights we have.

Some others, from home are away.

We want respect and we all need love.

## **Processing Questions:**

Write your answers on a clean sheet of paper.

- 1. What is the message of the poem?
- 2. How are we different from others as presented in the poem?
- 3. How will you treat others who are different from you?







## Let's Explore This

## Suggested Time Allotment: 30 minutes (Week 3)

## **First Part**

Find the words that will complete the sentences regarding the roles of the family, school and community. Use the puzzle below to find them.



Р	Z	R	O	Ν	Т	R	S	O	В	Α
В	R	I	С	F	Ε	В	R	N	D	В
Α	Ε	Р	Υ	G	Α	С	Ε	L	С	W
Р	R	O	Т	Ε	С	Т	S	I	Χ	Ε
R	G	В	Ε	Т	Н	F	Р	Ν	Q	В
Α	R	Н	J	J	Ε	Н	Ε	L	Р	S
Υ	S	0	F	Ε	S	N	С	Т	G	Α
S	Т	L	Α	С	С	Α	Т	R	S	R

. The members of the family teach children to others.					
2. The church teaches us to	to God for our welfare.				
3. The school learners the n	eeded knowledge and skills in life.				
4: A good person others in	need.				
5.The barangay its people to	ensure their health and safety.				

## **Processing Questions:**

Write your answers on a clean sheet of paper.

- 1. Based on the activity, what are the different roles of people in the community (school, church, barangay)?
- 2. Why are other people in the community important to you?
- 3. How will you show the people in the community that you value them?

## Suggested Time Allotment: 30 minutes (Week 4)

## **Second Part**

After recognizing the roles of the family, school and community from the puzzle, let's try to deepen your understanding on these roles. Read the situations given below and choose the role being described. Write your answers on a clean sheet of paper.

SITUATION	ROLES
1.Before and after meal, Vaniella always sees to it that she gives praise to God.      2.Everytime Cyril visits his grandparents, he takes their hand and	Pray
says " <i>Mano Po Lolo at Lola</i> "	Respect
that all her sibling's school works are done before playing.	Help
<ul><li>4. Anaelle assists Alex in learning the alphabets.</li><li>5. While Gabby was playing ball with his friends, he tried to block it</li></ul>	Teach
when he noticed the ball going to Zia's direction.	Protect

Make a list of your roles in your family, school, and community.	munity.	



## **Keep in Mind**

Suggested Time Allotment: 30 minutes (Week 4)

## Society of Different People with Equal Rights

You are part of the society and you share equal human rights with other people. United Nations declared that everyone is entitled to all the rights and privileges. It doesn't matter if you're different in color, gender, language, and religion. All have equal rights. However, you need to be responsible, as well.

The table below shows some of the rights of a child and their responsibilities. Do you remember them as discussed in your Araling Panlipunan 4?

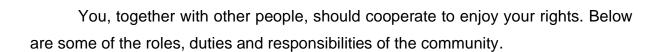
## Rights and Responsibilities of a Child

# Some Rights that I Should Enjoy -The right to eat healthy food, wear

- -The right to eat healthy food, wear clothes, live in a house, to be cured from sickness, and other basic needs.
- The right to be brought up in an atmosphere of morality and uprightness for the improvement and the strengthening of his character.
- -The right to be in school and study to improve my skills and abilities.
- -The right to play, be with friends and do hobbies.
- -To have a safe environment free from harm and other forms of abuse like physical, sexual, emotional and child labor.
- -The right to live in a healthy and safe environment that positively affect his/her behavior.

## Some Duties that I Have to Do

- -I must choose to eat healthy food, wear clean clothes, keep my house clean and stay healthy by exercising.
- I must live an upright life based on my religion, the teachings of my parents/elders, and my ability to choose between right and wrong.
- -I must study well and be a good student
- -I must stay safe when playing, be with good friends and spend time doing what I like responsibly.
- -I must be open to my parents with things that make me feel uncomfortable or unsafe.
- -I must understand other's opinion, learn from the elders and live to be a better person.



### As a person, you should:

- 1. Respect others and their belongings.
- 2. Be there for others.
- 3. Keep your surroundings clean.

## **Each Family** is expected to:

- 1. Provide clean and decent home to its members.
- 2. Teach their children life lessons.
- 3. Provide basic needs such as clothing, food, and water.

#### **The School** is expected to:

1. Make you independent





- 2. Make you believe in yourself.
- 3. Help you understand that everyone is unique.

## The Community is expected to:

- 1. Keep everyone safe and secured.
- 2. Put law into practice.
- 3. Unite for the betterment of all.

Everyone has specific roles and responsibilities as a member of the society. In order to help yourself and others, you need to be respectful and build a harmonious relationship with other people.



## You Can Do It!



## Suggested Time Allotment: 20 minutes (Week 5)

Recall a positive experience with your family, friends, classmates, neighbors or community member which shows respect to others.

**Example:** When you gave way to elders in line.

Write this experience briefly on a clean sheet of paper and answer the following processing questions below:

## **Processing Questions:**

Write your answers on a clean sheet of paper.

- 1. How do you show respect to others? Give at least three.
- 2. As a Grade 5 learner, how can you promote respect to others?



## What I Have Learned

## **Suggested Time Allotment: 20 minutes (Week 5)**

Complete the following sentences. Write your answers on a clean sheet of paper
--

1. In this module, I learn abou	lt,
and	·

2. I learned that	rights are		
3. I can do my re	sponsibilities like	,	
and			
4. I show respec	for others by	·	
5 I feel	to learn about rights resp	consibilities and respect for other	'S



## **Share Your Thoughts and Feelings**



## Suggested Time Allotment: 20 minutes (Week 5)

- 1. On a clean sheet of paper, list down five ways on how you will show respect to other people.
- 2. Show the list to one of your family members and let him/her sign it.
- 3. Try to do these for the whole week.

## Answer Key for the "Let's Explore This" activity (Crossword Puzzle)

- 1. Respect
  - 2. Pray
- 3. Teach
- 4. Help
- 5. Protect

#### \_\_\_\_\_

#### References

Office of the United Nations High Commissioner for Human Rights (OHCHR). n.d. "International Covenant on Civil and Political Rights". Accessed September 23, 2020. https://www.ohchr.org/EN/ProfessionalInterest/Pages/CCPR.aspx.

Presidential Decree No. 603. *The Child and Youth Welfare Code.* Sourced from www.pcw.gov.ph.

#### For inquiries or feedback, please write or call:

Department of Education – Bureau of Learning Resources (DepEd-BLR)

Office Address: Ground Floor, Bonifacio building, DepEd Complex

Meralco Avenue, Pasig City, Philippines 1600

Telefax: (02) 634-1074 o 634-1054; 631-4985

E-mail Address: blr.lrqad@deped.gov.ph \*blr.lrpd@deped.gov.ph