




## Health

Quarter 3 - Module 4: Nature of Emerging and Re-emerging Diseases





Health – Grade 8 Alternative Delivery Mode

Quarter 3 – Module 4: Nature of Emerging and Re-emerging Diseases

#### First Edition, 2020

**Republic Act 8293, section 176** states that: No copyright shall subsist in any work of the Government of the Philippines. However, prior approval of the government agency or office wherein the work is created shall be necessary for the exploitation of such work for a profit. Such agency or office may, among other things, impose as a condition the payment of royalties.

Borrowed materials (e.g., songs, stories, poems, pictures, photos, brand names, trademarks, etc.) included in this module are owned by their respective copyright holders. Every effort has been exerted to locate and seek permission to use these materials from their respective copyright owners. The publisher and authors do not represent nor claim ownership over them.

Published by the Department of Education

Secretary: Leonor Magtolis Briones

Undersecretary: Diosdado M. San Antonio

#### **Development Team of the Module**

Writer: Roahnn Q. Plaza

Content Editor: Amor T. Ragosta

Reviewers: Ferdinand C. Elma, Jocelyn E. Plaza

Layout Artists: Jaypee D. Platero, Blessy T. Soroysoroy, Joel R. Capuyan

Content/Pedagogy Reviewers: Danny O. Baldos, Gelody B. Elumba

Language Editor: Ivy I. Naparan

Language Reviewer: Mary Grace L. Camarillo

Book Design Reviewer: Ruth C. Cuesta

Management Team: Francis Cesar B. Bringas, Isidro M. Biol Jr., Josephine Chonie M.

Obseñares, Bernard C. Abellana, Maripaz F. Magno, Lorenzo O. Macasocol, Gemma A. De Paz, Lorna P. Gayol, Avalota A. Cejas, Lelani R. Abutay, Abraham L. Masendo, Joel P. Longaquit, Philip Trillana, Narciso C. Oliveros Jr., Mary Joy B. Oliverio, Maria Joan

Princess C. Pulido, Menerva P. Barabar

Printed in the Philippines by	
-------------------------------	--

### **Department of Education – Caraga Region**

Office Address: JP Rosales Avenue, Butuan City, Philippines 8600

Telefax: (085) 342-8207/ (085) 342-5969

E-mail Address: caraga@deped.gov.ph

## Health

Quarter 3 – Module 4: Nature of Emerging and Re–emerging Diseases



### **Introductory Message**

This Self-Learning Module (SLM) is prepared so that you, our dear learners, can continue your studies and learn while at home. Activities, questions, directions, exercises, and discussions are carefully stated for you to understand each lesson.

Each SLM is composed of different parts. Each part shall guide you step-by-step as you discover and understand the lesson prepared for you.

Pre-tests are provided to measure your prior knowledge on lessons in each SLM. This will tell you if you need to proceed on completing this module or if you need to ask your facilitator or your teacher's assistance for better understanding of the lesson. At the end of each module, you need to answer the post-test to self-check your learning. Answer keys are provided for each activity and test. We trust that you will be honest in using these.

In addition to the material in the main text, Notes to the Teacher are also provided to our facilitators and parents for strategies and reminders on how they can best help you on your home-based learning.

Please use this module with care. Do not put unnecessary marks on any part of this SLM. Use a separate sheet of paper in answering the exercises and tests. And read the instructions carefully before performing each task.

If you have any questions in using this SLM or any difficulty in answering the tasks in this module, do not hesitate to consult your teacher or facilitator.

Thank you.



### What I Need to Know

This module was designed and written with you in mind. It is here to help you learn the cause and effect, and the symptoms of Emerging and Re-emerging diseases. The scope of this module permits it to be used in many different learning situations. The language used recognizes the diverse vocabulary level of students. The lessons are arranged to follow the standard sequence of the course. But the order in which you read them can be changed to correspond with the textbook you are now using.

As you explore the topic, you will see your personal responsibility and healthful practices in the prevention and control of communicable diseases.

The module contains:

### • Lesson 1: Emerging and Re-emerging Diseases

After going through this module, you are expected to:

- 1. analyzes the nature of emerging and re–emerging diseases (H8DD IIId- e -20)
  - a. describe the signs and symptoms of emerging and re emerging diseases;
  - b. identify the disease based on the symptoms shown; and
  - c. compose a jingle about the emerging and re emerging diseases and its prevention.



### What I Know

Direc only

			fully. Choose the be	st answer. Write
the le	etter of your cho	ice in your activity r	otebook.	
1.	Which of the for Leptospira Inter		spirochete bacteria	known as
	A. AH1N1	B. avian Influenza	C. leptospirosis	D. SARS
2.	Which refers to A. AH1N1		sed by <i>Neisseria me</i> C. meningococcemi	
3.	What disease is domestic poultr	_	ld aquatic birds and	can infect
	A. AH1N1	B. avian influenza	C. leptospirosis	D. SARS
4.	Which of the for A. AH1N1	llowing disease is NO B. chikungunya	OT caused by a virus C. leptospirosis	s? D. SARS
5.	droplet secretio	n?	se contact with infec	-
	G	B. chikungunya	• •	D. SARS
6.	A. coughing	llowing is NOT a syn B. fever	nptom of swine flu?  C. headache	D. purple rashes
7.	mouth route an	llowing diseases is c ad inhalation of virus		
	A. AH1N1 B. chikungu	nya	C. foot and mouth D. leptospirosis	disease
8.	A. Asian tige	er name for <u>Aedesai</u> r mosquito	C. swine flu	
	B. bird flu		D. yellow fever mos	squito

- 9. Which of the following is TRUE about AH1N1?
  - A. AH1N1 is also called Swine flu
  - B. AH1N1 is caused by spirochete bacteria.
  - C. AH1N1 Influenza is spread by eating pig and other pig products.
  - D. AH1N1 Influenza is spread by mosquitoes.
- 10. Which of the following is NOT a symptom of Meningococcemia?

B. high fever C. purple rash A. headache D. constipation

11. What is the cause of Hand, Foot and Mouth Disease?

A. aedesalbopictus C. bacteria B. aedes Aegypti D. virus

- 12. Which of the following statements is TRUE?
  - A. SARS is caused by a virus.
  - B. Meningococcemia is a contagious disease.
  - C. Leptospirosis is caused by spirochete bacteria.
  - D. All the above.
- 13. What does DOH stand for?
  - A. Duties of Health C. Direct Operation on Health
  - B. Department of Health D. Department Operation on Health
- 14. Which of the following is TRUE regarding COVID-19?
  - A. It is spread through air droplets from human to human, and potentially through inanimate objects contaminated with the virus.
  - B. It is spread through eating infected pigs and poultry.
  - C. It is the caused by H1N1 virus.
  - D. It came from a laboratory in China.
- 15. What do people need to do to prevent from getting Chikungunya?
  - A. Use mosquito repellent on exposed skin.
  - B. Penetrate gaps in tire swings so water channels out.
  - C. Dodge mosquito nibble by wearing pants ang long sleeved shirts.
  - D. All of the above.

# Lesson 1

# Emerging and Re-emerging Diseases

Infectious diseases emerging throughout history have included some of the most feared epidemics of the past. New infections continue to emerge today, while many of the old epidemics are with us still but through scientific research, preventive measures and treatment are available to control and combat its spread.



### What's In

**Directions:** Answer the following questions in your activity notebook.

1.	Write at least three examples.
	A B C
2.	How can we prevent and control these diseases? Suggest ways based on experience or own observation.
	A B C
3.	What are newly developed diseases nowadays that you know? Give at least three.
	A



### Activity 1. LOOP - A - WORD

**Directions:** Look for five (5) words related to developing and existing diseases in the grid below. The words may be hidden in horizontal and diagonal directions. Write the words in your activity notebook.

D	A	С	U	Т	E	A	E	U	G	E	N	E	L	T
Y	н	Q	v	F	О	D	н	A	D	N	L	E	E	О
M	1	R	С	G	N	R	I	s	E	A	R	A	P	N
A	N	P	X	D	I	s	E	A	s	E	ο	G	Т	K
E	1	н	s	Y	M	N	J	A	v	N	A	T	О	С
R	E	s	P	I	R	A	Т	ο	R	Y	н	N	s	Н
O	v	K	I	N	F	L	U	E	N	Z	A	С	P	I
M	С	L	E	U	О	I	s	s	О	н	v	N	I	K
A	X	D	w	I	О	н	Y	G	s	E	I	I	R	U
F	w	s	Q	О	Т	N	P	R	L	U	A	N	О	N
н	s	A	A	P	D	J	L	F	E	Q	N	О	s	G
Y	F	Z	X	R	K	L	E	Q	E	K	M	R	I	U
T	v	Z	О	1	G	J	K	D	P	N	K	A	s	N
I	N	M	О	U	T	н	В	С	J	A	Y	s	N	Y
M	E	N	I	N	G	О	С	О	С	С	E	M	I	A

#### WORDS THAT YOU FOUND:

- 1.
- 2.
- 3.
- 4.
- 5.

### **Guide Questions:**

- 1. What are the words you have formed?
- 2. What can you associate with the words that you have formed?



According to World Health Organization (WHO), emerging diseases are those due to newly identified and previously unknown infections which cause public health problems either locally or internationally.

**Re-emerging diseases** are diseases due to the reappearance and increase in number of infections which are already known but had formerly fallen and was no longer considered a public health problem.

The following are the Emerging and Re – emerging diseases, their symptoms, and prevention:

1. **Leptospirosis** - is caused by spirochete bacteria known as *Leptospira* interrogans. This disease is spread by the urine of infected animals, both domesticated and wild. The bacteria can survive in the water and soil for months. Signs and symptoms of leptospirosis can range from general to specific symptoms which include:

1. chills

4. abdominal pain

2. high fever

5. conjunctival redness

3. headache

6. muscle pains

In the Philippines, the most common cause of contacting leptospirosis is wading through flood waters with exposed areas such as abraded skin or open wounds. The Department of Health (DOH) warns about wading through floods in the rainy season as rates of leptospirosis spike during this time.

If with skin abrasions, cuts, or open wounds, and wading the flood is unavoidable, then it is advisable to seek medical consult and be prescribed with the right antibiotics to prevent and treat leptospirosis.

2. **Meningococcemia** - is a rare infection caused by the *Neisseria meningitidis* bacteria. There are many bacteria other than Neisseria that can cause meningitis.

The symptoms of meningococcemia include:

1. vomiting 2. headache 3. coughing

6. high fever 7. drowsiness

8. convulsions

4. dizziness

9. purple rashes

5. stiff neck

10. unstable vital signs

Children are most vulnerable to this disease because of their low resistance, but it can also affect people of all ages. This disease is dangerous. In fact, about 5 to 15% of people affected die within the period of 24 to 48 hours. However, early detection and treatment with penicillin increase the chances of survival.

The Department of Health (DOH) recommends that the following measures must be observed:

- 1. Avoid crowded places.
- 2. Maintain a clean environment.
- 3. Wash hands frequently with soap and water.
- 4. Avoid close contact with meningococcemia patients.
- 5. Increase resistance by maintaining a healthy lifestyle including a nutritious, well balanced diet, regular exercise, adequate rest and sleep, and avoiding tobacco and alcohol.
- 6. Do not share utensils, cups, water bottles, lipstick, cigarettes, musical instruments with mouthpieces, mouth guards, or anything else that has been within the mouth of a tainted individual.



Courtesy of Charles V Sanders. (The Skin and Infection: A Color Atlas and Text, Sanders CV, Nesbitt, LT Jr [Eds], Williams & Wilkins, Baltimore, 1995).

3. **AH1N1 Influenza** – is caused by H1N1 influenza virus. The **Spanish flu** in 1918 is one of the deadliest pandemics in human history. It was caused by H1N1 influenza virus and infected approximately 500 million people globally, subsequently causing 50-100 million deaths. In 2009, a new strain of H1N1 caused the **Swine flu**, which spread among humans globally and it was labeled as a pandemic. However, please note that this new strain was not a zoonotic disease because it was not transferred from pigs to humans, rather it is spread through airborne droplets from an infected human to another, and possibly through contact with contaminated inanimate objects also known as fomites.

You can protect yourself from getting infected with the disease by having a flu vaccine or flu shot yearly. People infected with swine flu can be contagious one day before they show any symptoms, and for seven days after they get sick.

Most symptoms are the same as regular flu. These include the following:

- 1. chills
- 2. fever
- 3. cough
- 4. fatigue

- 5. headache
- 6. sore throat
- 7. body aches
- 8. stuffy or runny nose

Vaccines are available to prevent infection with AH1N1.

- 4. **Hand Foot and Mouth Disease (HFMD)** is caused by Coxsackievirus A virus. It is transmitted person to person by the feces-to-mouth (fecal-oral) route. However, they also can be transmitted by contact with oral and respiratory droplets, and thus can be inhaled. Once infected, symptoms usually show up in three to six days. Symptoms include the following:
  - 1. tiredness
  - 2. low fever
  - 3. an itchy rash with red spots, lumps, and/or small blister on the hands, and feet
  - 4. small, raw, canker like sores on the tongue and inside of the cheeks that make the mouth painful

There is no specific treatment, but the discomfort can be eased at home by doing the following:

- 1. Eat or drink cold beverages/food (ice pops, ice cream, water, etc.)
- 2. Avoid acidic foods and beverages, salty foods, and spicy foods.
- 3. Eat soft foods that can easily melt in your mouth.
- 4. After meals, rinse your mouth with warm water.
- 5. Topical oral anesthetic helps relieve the pain of the mouth.
- 6. To help relieve general discomfort, take the pain medications such as paracetamol, mefenamic acid or ibuprofen.

Prevention of the disease include the following practices:

- 1. Wash your hands properly especially after using the toilet and before eating.
- 2. Do not share glasses, silverware, or toys that have been in another person's mouth.
- 5. **Severe Acute Respiratory Syndrome (SARS)** is an infection caused by a virus called SARS associated with corona virus (SARS CoV). It can spread through close contact with infected person and through droplet secretion.

The signs and symptoms include the following:

- 1. high fever
- 5. overall feeling of discomfort
- 2. headaches
- 6. diarrhea
- 3. body aches
- 7. dry cough after two to seven days
- 4. difficulty in breathing

To avoid SARS, see to it that you do not share drinking glasses and eating utensils with the infected person. Avoid close contacts such as kissing, hugging, touching, and even talking too close. Be sure you are within three feet away when talking to someone with SARS.

6. **Chikungunya** - is a viral disease transmitted to humans by the bite of infected *Aedes Aegypti* mosquitoes. Its incubation period is 2 - 12 days, but usually it may be from 3 to 7 days only. Those with acute chikungunya fever may experience it for a few days to a couple of weeks but the feeling of fatigue may last for several weeks.

An infected person may also suffer from joint pains or arthritis which may last to several weeks to several months.

Signs and symptoms of Chikungunya include the following:

1. nausea

6. rash and fever

- 2. headache
- 7. fatigue (weakness)
- 3. vomiting
- 8. myalgia (muscular pain)
- 4. swelling of joints
- 9. debilitating arthralgia (joint pain)
- 5. stiffness of joints

Prevention of chikungunya includes the following:

- 1. Dodge mosquito nibble by wearing pants ang long sleeved shirts.
- 2. Use mosquito repellent on exposed skin.
- 3. Penetrate gaps in tire swings so water channels out.
- 4. Secure your windows and doors with screens to keep mosquitoes out.
- 5. Change the water in pet dishes and replace the water in bird baths weekly.
- 6. Get rid of mosquito breeding sites by emptying standing water from flower pots, drums, and pails.

Anyone with chikungunya fever should limit his/her exposure to mosquito bites in order to avoid spreading the infection further. The individual ought to remain inside or under a mosquito net.

Chikungunya Virus (CHIKV) is transmitted by the bite of an infected mosquito. Mosquitoes are infected and serve as reservoirs once they bolster on an individual infected with CHIKV.

<u>Aedes aegypti</u> (the yellow fever mosquito), a family holder breeder and daytime biter, is the essential vector of CHIKV to humans. <u>Aedesalbopictus</u> (the Asian tiger mosquito) may also play a part in human transmission. Other wild animals like monkey may also serve as reservoirs of the virus.

7. **Avian Influenza** – is a type of flu that normally happens in birds. The pathogen is the A H7N9 virus which appears to have derived from several avian influenza viruses common among wild aquatic birds worldwide and can infect domestic poultry and other bird and animal species. In rare cases, it has spread from infected birds to humans. Even though bird flu is rare in humans when it does happen it is usually severe. It is transmitted by exposure to infected poultry. To date, there is no evidence of sustained human-to-human transmission.

Signs and symptoms of avian influenza include the following:

- 1. fever
- 2. cough
- 3. difficulty of breathing
- 4. headache
- 5. muscular pains or myalgia
- 6. generalized weakness or malaise

If untreated it can lead to complications such as pneumonia, acute respiratory distress syndrome (ARDS) and even multi-organ failure.

During avian flu outbreak, avoid contact with birds to prevent being infected. Seek medical consult once with symptoms.

8. **COVID - 19** - Coronavirus disease (COVID-19) is an infectious disease caused by a newly discovered coronavirus. Most people infected with the COVID-19 virus will experience mild to moderate respiratory illness and recover without requiring special treatment. Older people, and those with underlying medical problems like cardiovascular disease, diabetes, chronic respiratory disease, and cancer are more likely to develop serious illness.

The COVID-19 virus spreads primarily through droplets of saliva or discharge from the nose when an infected person coughs or sneezes, so it's important that you also practice respiratory etiquette (for example, by coughing into a flexed elbow). COVID-19 affects different people in different ways. Most infected people will develop mild to moderate illness and recover without hospitalization.

Most common symptoms: fever, dry cough, tiredness.

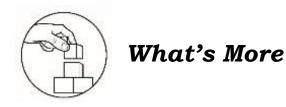
<u>Less common symptoms:</u> aches and pains, sore throat, diarrhea, conjunctivitis, headache, loss of taste or smell, a rash on skin, or discoloration of fingers or toes.

<u>Serious symptoms:</u> difficulty breathing or shortness of breath, chest pain or pressure, loss of speech or movement.

Seek immediate medical attention if you have serious symptoms. Always call before visiting your doctor or health facility. People with mild symptoms who are otherwise healthy should manage their symptoms at home. On average it takes 5–6 days from when someone is infected with the virus for symptoms to show, however it can take up to 14 days.

Prevent infection and to slow transmission of COVID-19, do the following:

- 1. Wash your hands regularly with soap and water, or clean them with alcohol-based hand rub.
- 2. Maintain at least 1-meter distance between you and people coughing or sneezing.
- 3. Avoid touching your face.
- 4. Cover your mouth and nose when coughing or sneezing.
- 5. Stay home if you feel unwell.
- 6. Refrain from smoking and other activities that weaken the lungs.
- 7. Practice physical distancing by avoiding unnecessary travel and staying away from large groups of people.
- 8. Be well informed about the COVID-19 virus, the disease it causes and how it spread.



### Activity 1. Fill Me!

**Directions:** Describe the symptoms and preventive measures of the following diseases. Write your answer in your activity notebook.

Emerging and Re – emerging Diseases	Symptoms	Preventive Measures
Hand, Foot and Mouth Disease	1. 2.	1. 2.
Meningococcemia	1. 2.	1. 2.
Chikungunya	1. 2.	1. 2.
COVID-19	1. 2.	1. 2.

### Activity 2. What Am I?

**Directions:** Read the situations below and answer the questions. Write your answers in your activity notebook.

	Christian has sudden onset of fever, headache, nausea, vomiting and appearance of purple rashes on his abdomen. What disease is he suffering from?
	During a typhoon there was a flood and Anna saved her livestock by wading into the water. Unbeknown to her she has a cut on her left foot. A week later, she started having headache, high fever, conjunctival redness, and abdominal pain. What do you think is the disease she is suffering from?
•	Hannah violated the quarantine and went to her friend's house to party. In the party social distancing, wearing of face mask, and face shield were not followed. About 5 days after, her friend called and said someone in the party tested positive for COVID-19, she was advised to self-quarantine. What are the signs and symptoms should Hannah lookout for?



### What I Have Learned

Great Job! Now, let us check what you have learned in this module.

Has your understanding about the Emerging and Re – Emerging diseases widened after the discussion? Express your thoughts by answering the questions below. Write your answers in your activity notebook.

1.	Among the emerging and re-emerging diseases, what do you think possess the greatest threat to public health today? In what ways has it affected you?
2.	What can you do to control the spread of Emerging and Re-Emerging Diseases?
3.	As pathogens such as viruses and bacteria mutate there is a possibility of another pandemic. What do you think government agencies, businesses, and other institutions around the world must do to prevent another pandemic to happen?



### What I Can Do

#### Activity 1. Read, Analyze, and React (5 points each)

**Directions:** Read, analyze, and give your idea on the given situations below. Write your answers in your activity notebook.

1.	There is an outbreak of Swine flu in your municipality. People stopped eating
	pork for the fear of getting the flu. Applying what you have learned from this
	module, what will you tell your family, friends, and neighbors about the
	transmission of Swine flu?

2.	Your	healthy	parents	were	offered	to	be	vaccinated	against	COVID	-19.
	Know	ing that y	you are ta	king h	ealth ed	uca	tion	class, they a	asked for	your ad	vice
	wheth	ner they s	should tal	ke it o	r not. W	hat	will	you tell you	r parents	35	

### Activity2. Write a Jingle!

**Directions:** Compose a two-stanza modified jingle about the emerging and re – emerging diseases and how to anticipate and control its spread. Using the tune of the song "Dance Monkey" by Tones and I, the jingle must run for a maximum of 2 minutes. You will be evaluated according to the rubrics below. Write the composition in your activity notebook.

#### Rubrics:

	5	4	3	2/1
Lyrics	The lyrics of the song is clear. The words used are appropriate.	The lyrics of the song is clear but some of the words are used inappropriately.	Most of the lyrics of the song are used inappropriately.	The lyrics of the song is not clear and the words are inappropriate.
Creativity	The song composed is original and consistently coincides with the tune of the song "Dance Monkey."	The song composed is original and some lyrics coincide with the tune of the song "Dance Monkey."	The song composed does not consistently coincide with the tune of the song "Dance Monkey."	The song composed is not original and does not coincide with the song "Dance Monkey."
Organization	The lyrics of the song is 90 – 100% organized.	The lyrics of the song is 80% organized.	The lyrics of the song is 70% organized.	The lyrics of the song is not organized at all.
Relevance to the topic	The lyrics of the song clearly expresses the theme.	The lyrics of the song relates to the theme but with minimal explanation.	The lyrics of the song vaguely expresses the theme.	The lyrics of the song does not relate to the theme.



**Directions:** Read the following questions carefully. Choose the best answer. Write only the letter of your choice in your activity notebook.

1. Which of the following disease is NOT cau	used by a virus?	
A. AH1N1 B. chikungunya		D. SARS
2. Which of the following is NOT a symptom		
A. headache B. high fever		D. constipation
3. What does DOH stand for?	1 1	1
	C. Direct Operation	n on Health
B. Department of Health	D. Department Op	
4. Which of the following diseases is commor	aly spread by the feces	
and inhalation of virus?	<i>J</i> 1 <i>J</i>	
A. AH1N1	C. foot and mouth	disease
B. chikungunya	D. leptospirosis	
5. Which of the following is caused by sp		own as <i>Leptospira</i>
Interrogans?		· · · · · · · · · · · · · · · · · · ·
· ·	a C. leptospirosis	D. SARS
6. What do people need to do to prevent from		
A. Use mosquito repellent on expos		
B. Penetrate gaps in tire swings so		
C. Dodge mosquito nibble by weari		leeved shirts
D. All of the above.	ing pairts and long	icoved sillics.
7. What disease is spread through close co	ontact with infected r	person and droplet
secretion?	maet with infected p	serson and dropiet
A. dengue B. chikungunya	C. lentospirosis	D. SARS
8. Which refers to a rare infection caused by		
	a C. meningococcem	
9. What is the other name for <i>Aedesalbopict</i>	_	2, 5, 11, 10
A. asian tiger mosquito	C. swine flu	
B. bird flu	D. yellow fever mo	sauito
10. Which of the following is TRUE regarding		oquito
A. It is spread through air droplets	_	an, and potentially
through inanimate objects conta		
B. It is spread through eating infec		
C. It is the caused by H1N1 virus.	tea pige aria pearery.	
D.It came from a laboratory in Chi	na	
11. Which of the following is NOT a symptom		
A. coughing B. fever	C. headache	D. purple rashes
12. What disease is common among wild		
poultry?	aquatic birds and co	an inicci domestic
<b>1</b>	a C. leptospirosis	D. SARS
13. Which of the following is TRUE about A		D. SHINS
A. AH1N1 is also called Swine flu	111111;	
B. AH1N1 is caused by spirochete 1	hacteria	
C. AH1N1 Influenza is spread by ea		g nroducts
D. AH1N1 Influenza is spread by m		s products.
D.MITINI Hillucitza is spicau by ill	wayunuca.	

- 14. Which of the following statements is TRUE?
  - A. SARS is caused by a virus.
  - B. Meningococcemia is a contagious disease.
  - C. Leptospirosis is caused by spirochete bacteria.
  - D. All the above.
- 15. What is the cause of Hand, Foot and Mouth Disease?
  - A. aedesalbopictus B.
- B. aedes Aegypti C. bacteria D. virus



### Additional Activities

### **Activity 1. Family First! Safety First!**

**Directions:** In your activity notebook, copy and complete the chart by putting a check mark at appropriate column after each question. This activity will let us know if you are doing the necessary preventive measures in your family and in your respective homes.

Guide Questions	Always	Sometimes	Never
1. Does your family maintain a clean environment in your house?			
2. Does your family share utensils, cups, water bottles, lipstick, cigarettes, or anything else?			
3. Does your family use mosquito repellent on exposed skin?			
4. Does your family get rid of mosquito breeding sites by emptying standing water from flower pots, drums, and pails?			
5. Does your family get news on emerging and re-emerging diseases from reliable sources?			
6. Does your family avoid close contacts such as kissing, hugging, touching, and even talking too close to other people?			
7. Does your family sanitize everything in your house?			
8. Does your family wash their hands frequently with soap and water?			
9. Does your family wear face mask, and face shield and practice social distancing when going out?			

10. Does your family increase resistance		
by maintaining a healthy lifestyle –		
including a nutritious, well – balanced		
diet, regular exercise, adequate rest and		
sleep, and avoiding tobacco and		
alcohol?		

### Activity 2. Fit and Fam.

**Direction:** Based on the result of the activity, design or create a Family Health Program to follow and ensure that every member of the family will have a healthy lifestyle. Write this in your activity notebook.

Objectives	Activity	Frequency	Outcome
Ex. To maintain a	Clean the	2x a day	Cleaned and
clean environment	surroundings		sanitized
			surroundings

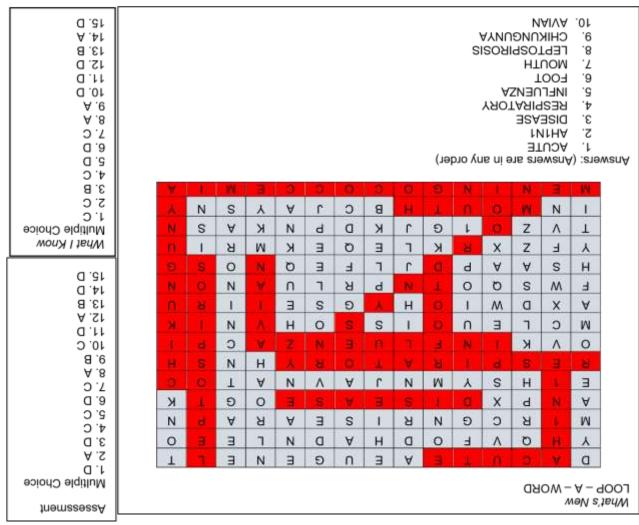
### In designing your plan, please be guided with the following rubrics:

#### Your Plan should be SMART

	3	2	1
Objectives	All objectives have a	Some of the	None of the
	specific goal	objectives have a	objectives have a
		specific goal	specific goal
Activity	All activity is clearly	Some of the	None of the
	stated	activity is clearly	activity is clearly
		stated	stated
Frequency	All activity can be	Some of the activity	Some of the activity
	achieved in a given	can be achieved in a	can be achieved in a
	period of time	given period of time	given period of time
Outcome	All the expected	Some of the expected	None of the expected
	outcome is	outcome	outcome
	realistic	are realistic	are realistic



### Answer Key



What's More Activity 2 What Am I? Whet Am I? 1. Meningococcemia 2. Leptospirosis 3. Cough, colds, difficulty of breathing, fever, loss of smell, loss of taste, abdominal pain, distribes.

1.Do not share drinking glasses and eating utensils with the infected person.  2. Avoid close contacts such as kissing, hugging, touching, and even talking too close to a person.  3. Be sure you are within 1 meter even talking too close to a person.	High fever Headaches Body aches Difficulty in breathing Overall feeling of discomfort Distribes Dry cough	COVID-19		
Dodge mosquito nibble by wearing pants and long-sleeved shirts.      Use mosquito repellants on exposed skin.      Penetrate gaps in tire swings so water channels out.	Nausea Headache Vomiting Swelling of joints Stiffness of joints Rash and fever Fatigue (weakness) Paliliating arthralgia (joint pain)	Chikungunya		
Avoid crowded places.     Asintain a clean environment.     Wash hands frequently with soap and water.	Vomiting Headache Coughing Dizziness Stiff neck High fever Drowsiness Convulsions Purple rashes	Meningococcemia		
Wash your hands properly affer using the toilet.     Do not share glasses, silverware, or toys that have been in another person's mouth.	Tiredness Low fever An itchy rash with red spots, lumps, and/or small blister on the feet Small, raw, canker – like sores on the tongue and inside of the cheeks that make the mouth painful	Hand Mouth Disease		
Preventive Measures	Symptoms	Emerging and Re – emerging Diseases		
What's More Activity 1. Fill Me! Directions: Write the symptoms of the following diseases. (In any order)				

### References

#### Book

Mojica, Lucia A. Honing Your Skills through MAPEH – 8. Jo – es Publishing House Inc.

#### Online Articles

Bethesda. 2007 "Understanding Emerging and Re-emerging Infectious Diseases," Accessed May 20, 2020, https://www.ncbi.nlm.nih.gov/books/NBK20370

"Emerging Infectious Diseases," Accessed at May 20, 2020, https://www.bcm.edu/departments/molecular-virology-and-microbiology/emerginginfections-and-biodefense/emerging-infectious-diseases

Emerging Infectious Diseases. World health organization accessed February 16, 2021 from https://www.who.int/docstore/world-healthday/en/documents1997/whd01.pdf

Holm, Gretchen. 2019. "Meningococcemia: Causes, Symptoms, and More", Accessed May 20, 2020, https://www.healthline.com

Marissa S. and Elizabeth Boskey. 2018. "Hand, Foot, and Mouth Disease", Accessed May 20, 2020, https://www.healthline.com

Michael Stuart Bronze. 2020. "H1N1 Influenza (Swine Flu)", Accessed May 20, 2020, https://emedicine.medscape.com

Sandra G. Gompf. 2018. "Leptospirosis", Acessed May 20, 2020, https://emedicine.medscape.com

### For inquiries or feedback, please write or call:

Department of Education - Bureau of Learning Resources (DepEd-BLR)

Ground Floor, Bonifacio Bldg., DepEd Complex Meralco Avenue, Pasig City, Philippines 1600

Telefax: (632) 8634-1072; 8634-1054; 8631-4985

Email Address: blr.lrqad@deped.gov.ph \* blr.lrpd@deped.gov.ph